



Universidade Federal de Sergipe - UFS

Pró-Reitoria de Pós-Graduação e Pesquisa

Coordenação de Pós-graduação



2º FÓRUM DE PÓS-GRADUAÇÃO

UNIVERSIDADE FEDERAL DE SERGIPE

A Pós-graduação da UFS: Indicadores e Perspectivas





Institution Overview Report - Universidade Federal de Sergipe

Overall research performance

Entity: Universidade Federal de Sergipe · Year range: 2014 to 2019 · Data source: Scopus, up to 06 Nov 2019 ·

Scholarly Output 

4,172 ▲

Authors

4,260 ▲

Field-Weighted Citation Impact 

1.43

Citation Count 

28,509

Citations per Publication 

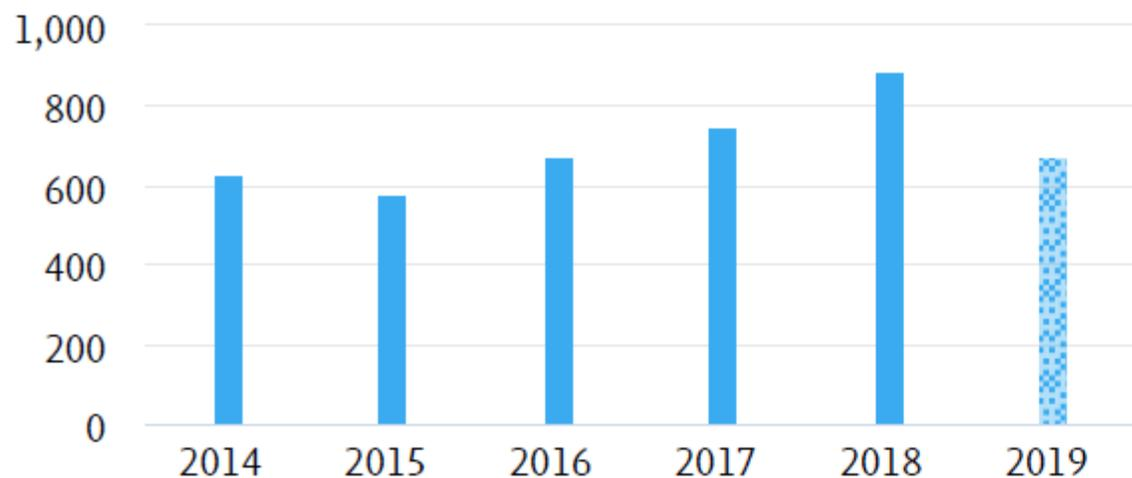
6.8

h5-index

38



Scholarly Output



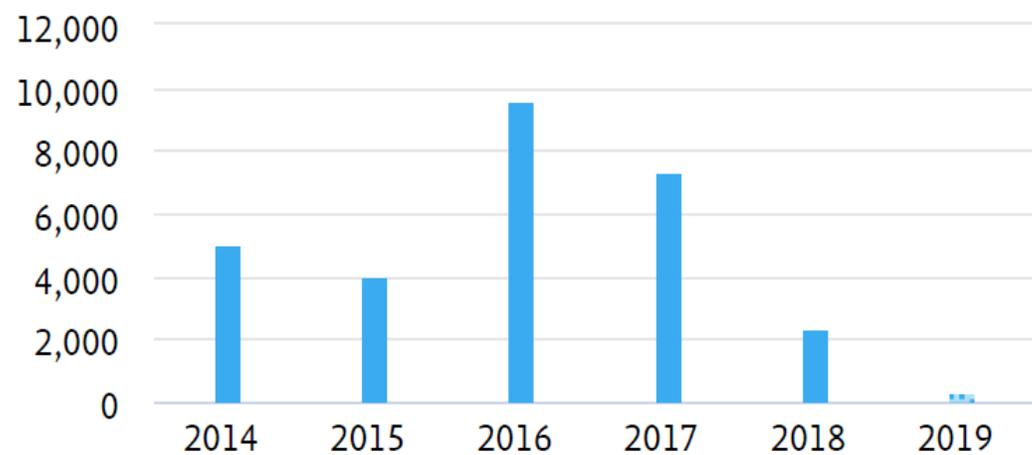
4,172

number of publications by authors at Universidade Federal de Sergipe

 [View list of publications](#)



Citation Count



28,509

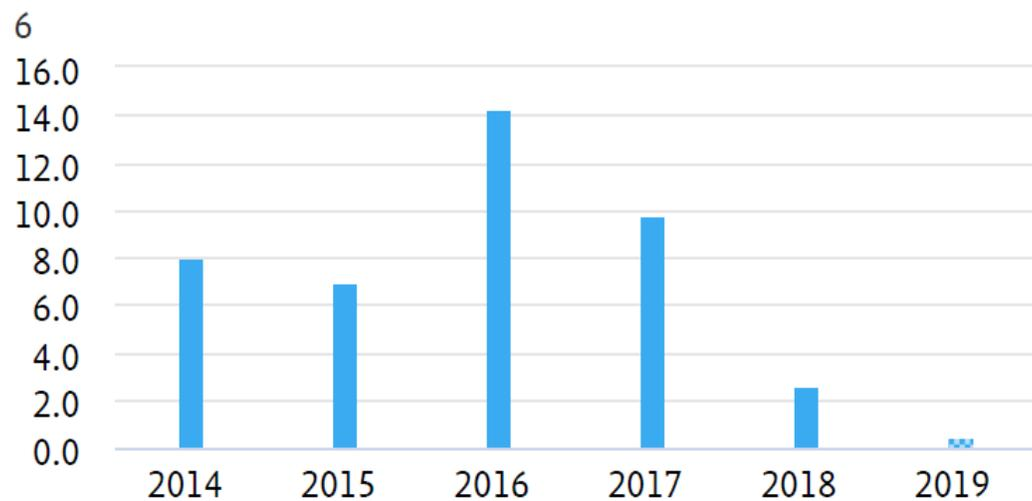
number of citations received by publications at Universidade Federal de Sergipe

X Incomplete year 



Citations per Publication

Range:

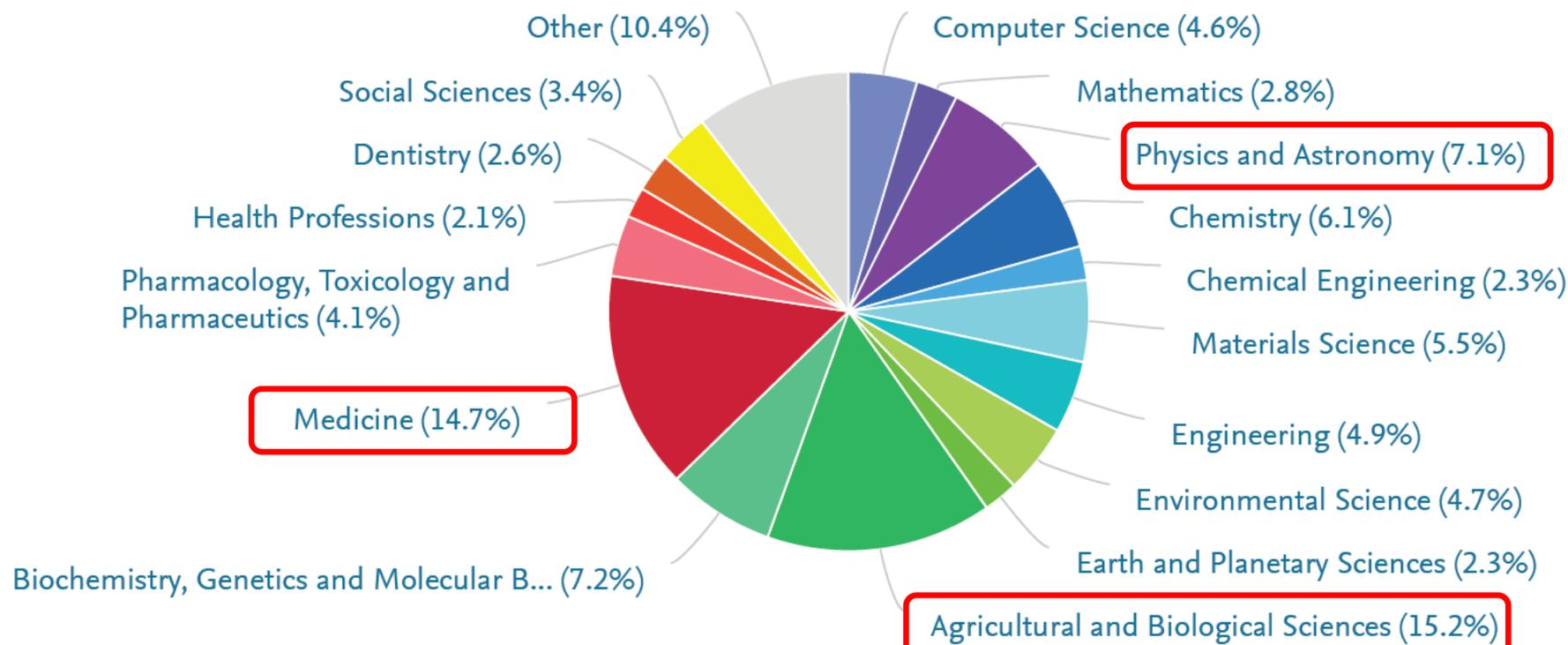


6.8

average number of citations per publication at Universidade Federal de Sergipe



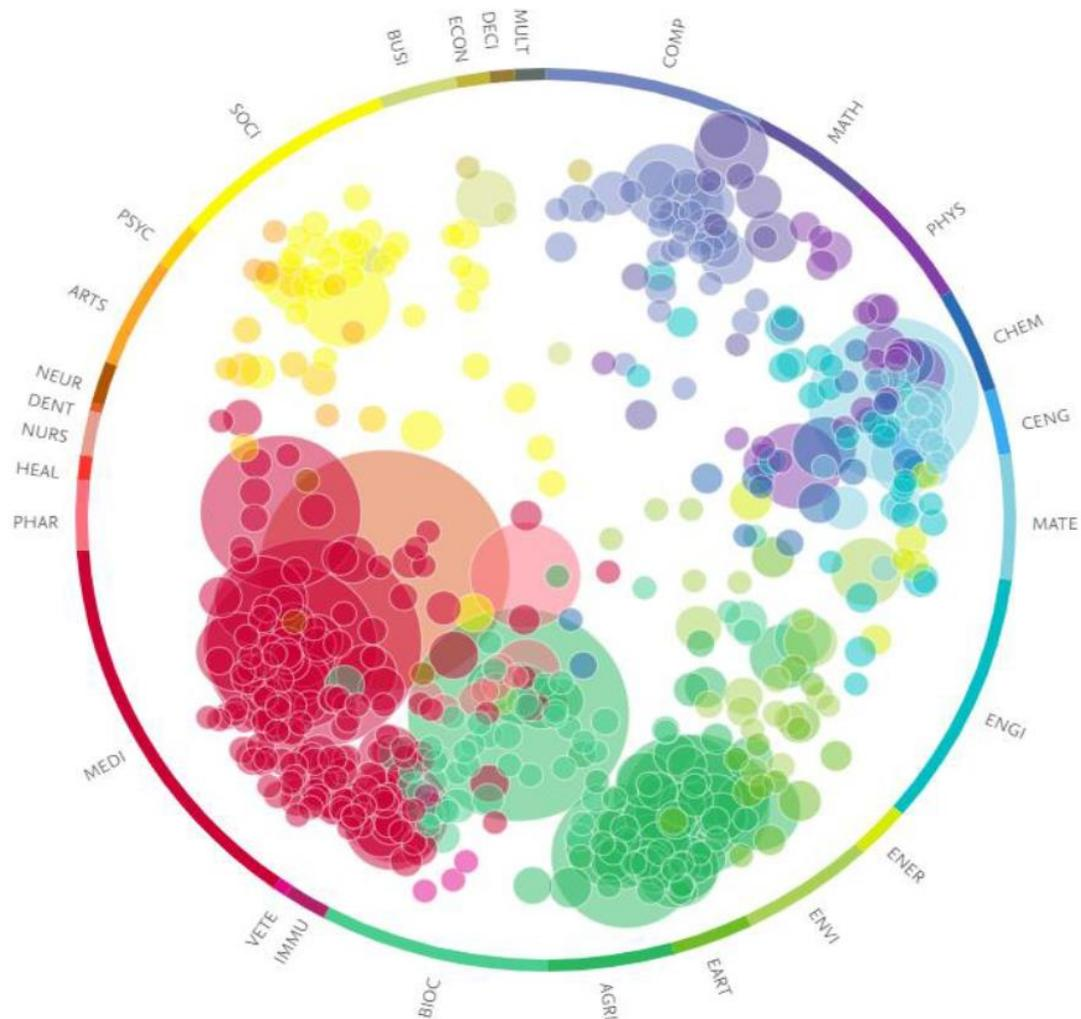
Publications by Subject Area





Fortalezas da UFS (Tópicos de Proeminência)

○ ○ Bubble size: Scholarly Output of this Institution



Topics & Topic Clusters

Between 2016 to 2018, researchers at Universidade Federal de Sergipe have contributed to:

- 574 Topic Clusters | [Learn about Topics and Topic Clusters ↗](#)
- 1,457 Topics

COMP	Computer Science	MEDI	Medicine
MATH	Mathematics	PHAR	Pharmacology, Toxicology and Pharmaceutics
PHYS	Physics and Astronomy	HEAL	Health Professions
CHEM	Chemistry	NURS	Nursing
CENG	Chemical Engineering	DENT	Dentistry
MATE	Materials Science	NEUR	Neuroscience
ENGI	Engineering	ARTS	Arts and Humanities
ENER	Energy	PSYC	Psychology
ENVI	Environmental Science	SOCI	Social Sciences
EART	Earth and Planetary Sciences	BUSI	Business, Management and Accounting
AGRI	Agricultural and Biological Sciences	ECON	Economics, Econometrics and Finance
BIOC	Biochemistry, Genetics and Molecular Biology	DECI	Decision Sciences
IMMU	Immunology and Microbiology	MULT	Multidisciplinary
VETE	Veterinary		



AAA relevance of keyphrase | declining AAA growing ([2016-2018](#))



Publications by Subject Area

+ Add to Reporting [Export](#) ^



Table Visualization

Subject Area	Scholarly Output ↓	Citations	Authors	Field-Weighted Citation Impact
Universidade Federal de Sergipe	4,172 ▲	28,509	4,260 ▲	1.43
> Agricultural and Biological Sciences	1,046 ▲	4,131	1,211 ▲	0.78
> Medicine	1,011 ▲	14,801	1,593 ▲	3.62
> Biochemistry, Genetics and Molecular Biology	497 ▲	2,778	787 ▲	0.82
> Physics and Astronomy	489 ▼	3,025	494 ▼	0.94
> Chemistry	420 ▲	2,791	560 ▲	0.83
> Materials Science	379 ▲	1,842	404 ▲	0.73
> Engineering	335 ▲	1,121	436 ▲	0.74
> Environmental Science	321 ▲	1,689	455 ▲	0.87
> Computer Science	317 ▲	558	403 ▲	0.50
> Pharmacology, Toxicology and Pharmaceutics	283 ▼	1,989	532 ▲	1.10
> Social Sciences	234 ▲	325	354 ▲	0.33
> Mathematics	192 ▲	395	202 ▲	0.55
> Dentistry	178 ▲	649	164 ▲	0.82
> Earth and Planetary Sciences	161 ▲	1,607	181 ▲	1.58



Publications by Subject Area

+ Add to Reporting [Export](#) ^

Table Visualization

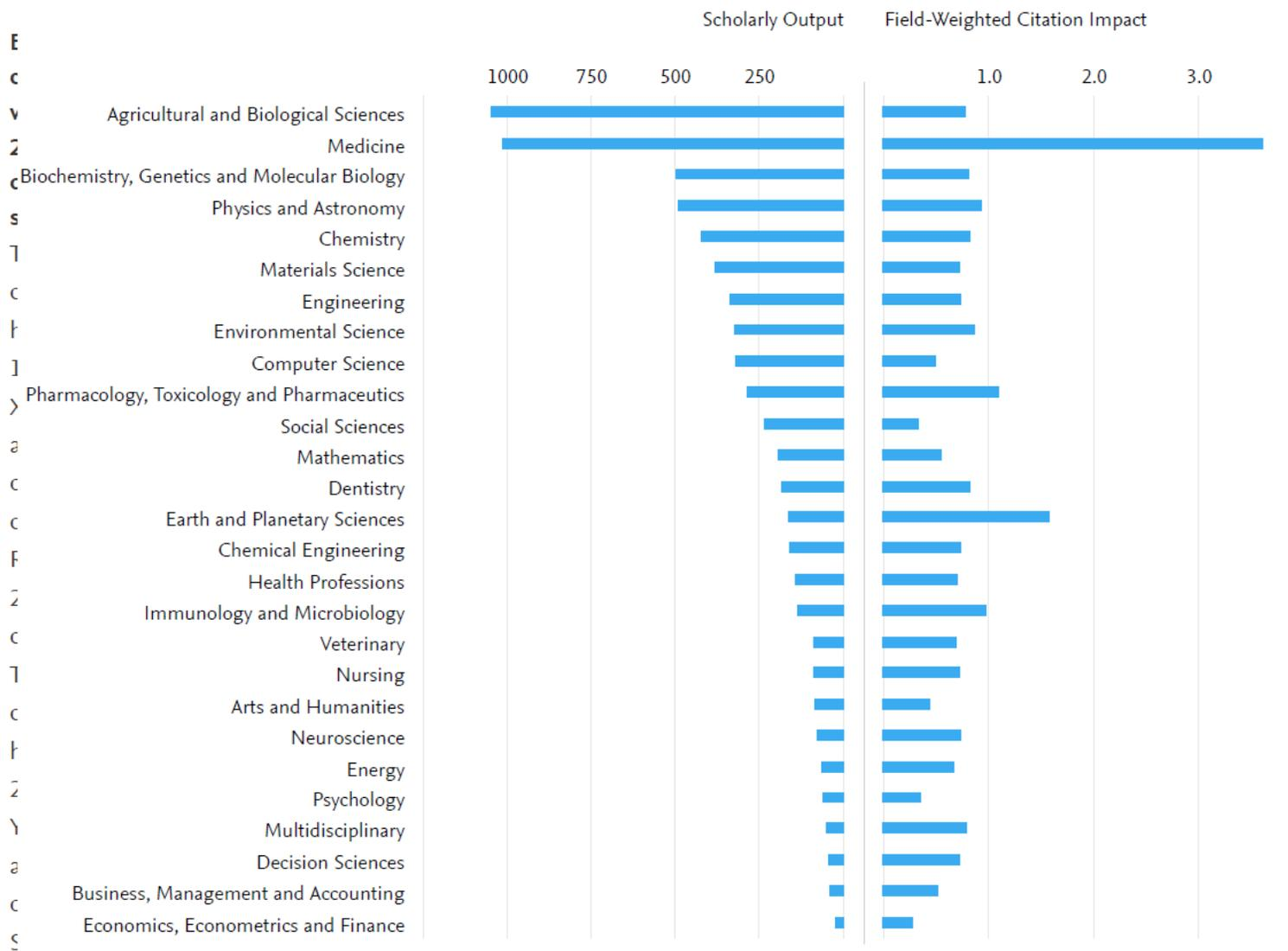
Subject Area	Scholarly Output ↓	Citations	Authors	Field-Weighted Citation Impact
 Universidade Federal de Sergipe	4,172 ▲	28,509	4,260 ▲	1.43
> Chemical Engineering	157 ▲	808	251 ▲	0.75
> Health Professions	142 ▲	433	277 ▲	0.71
> Immunology and Microbiology	132 ▲	918	271 ▲	0.97
> Veterinary	83 ▲	250	191 ▲	0.70
> Nursing	82 ▲	230	211 ▲	0.73
> Arts and Humanities	80 ▲	90	79 ▲	0.44
> Neuroscience	78 ▲	397	139 ▲	0.75
> Energy	61 ▲	278	82 ▲	0.68
> Psychology	59 ▲	80	61 ▲	0.36
> Multidisciplinary	44 ▲	420	87 ▲	0.79
> Decision Sciences	41 ▲	63	65 ▲	0.74
> Business, Management and Accounting	40 ▼	61	51 ▲	0.53
> Economics, Econometrics and Finance	18 ▼	21	20 ▼	0.28



Publications by Subject Area

Table Visualization Bar Chart

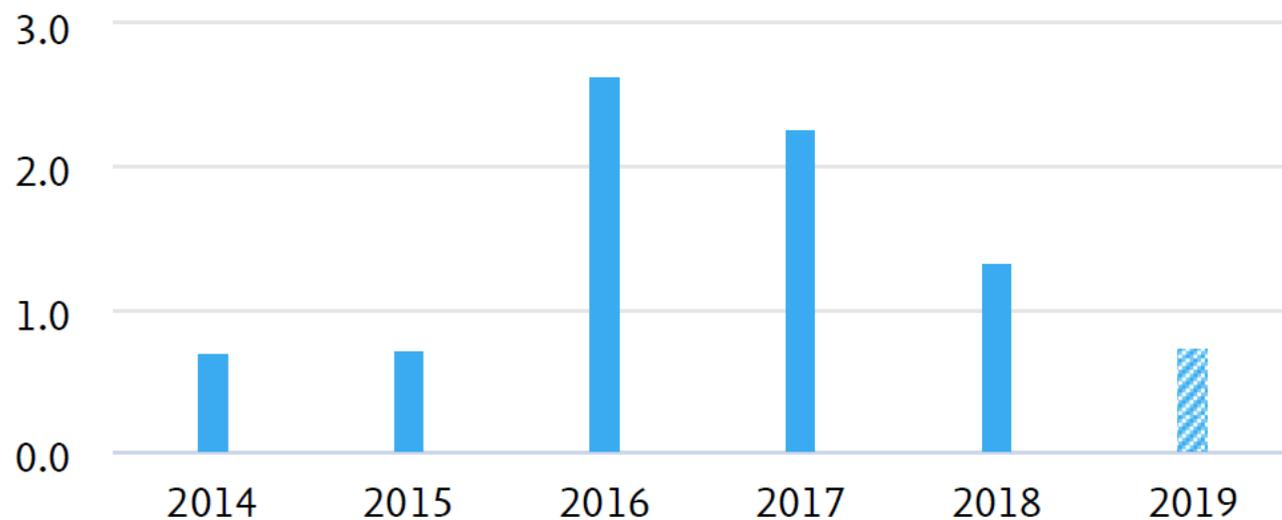
View: Scholarly Output Field-Weighted Citation Impact





Field-Weighted Citation Impact

Entity: Universidade Federal de Sergipe · Year range: 2014 to 2019 · Data source: Scopus, up to 06 Nov 2019 ·



Incomplete year

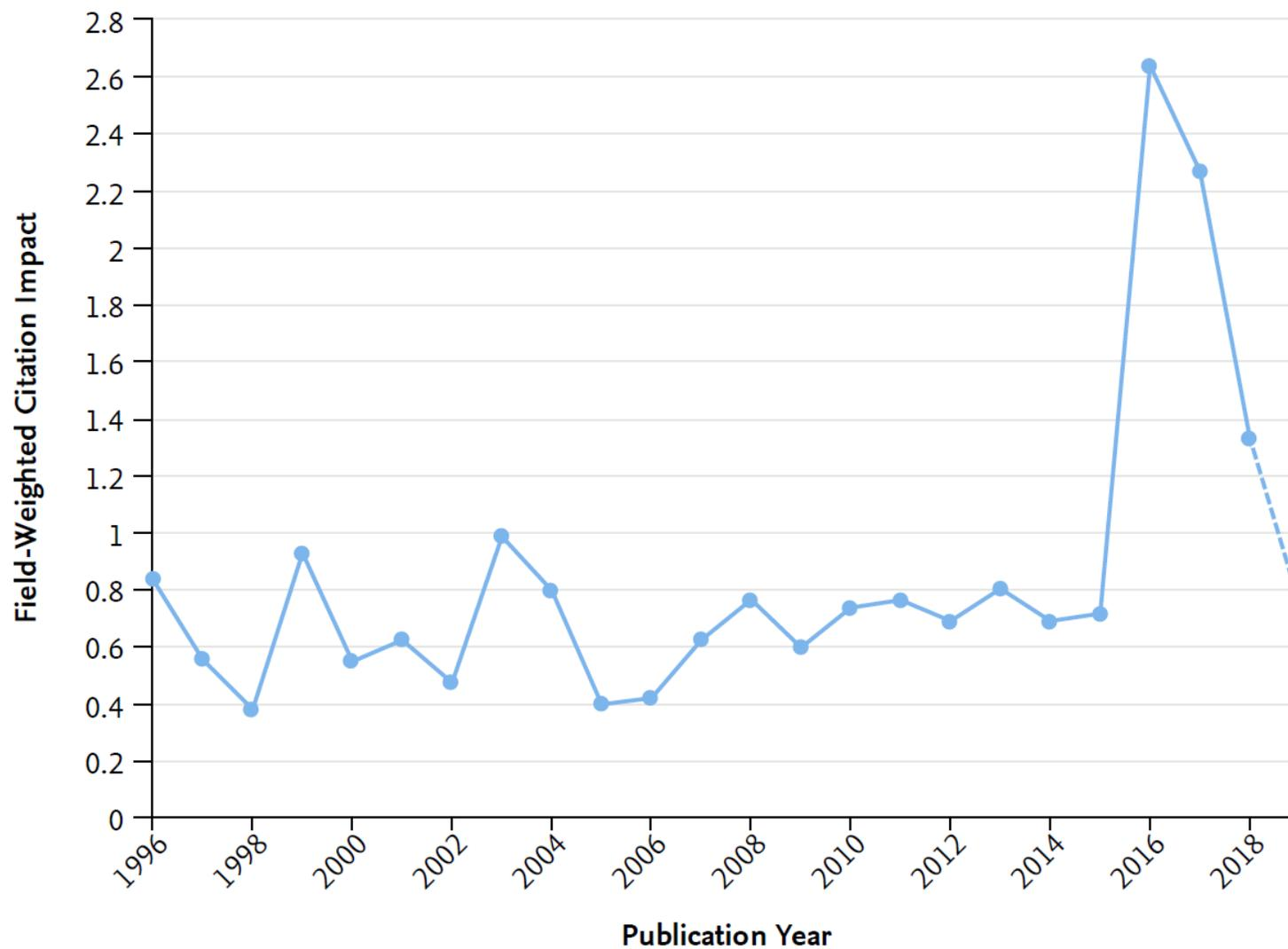
1.43

Field-Weighted Citation Impact of
Universidade Federal de Sergipe



Benchmarking the Publication Year and Field-Weighted Citation Impact

Year range: 1996 to 2019 · Data source: Scopus, up to 06 Nov 2019 ·





Parabéns!

Com pontuação de 2,68 a **UFS** conquistou o **1º lugar** no prêmio de alto impacto na categoria Ciências da Saúde no Brasil



Research Excellence Awards, Brazil

Health Sciences (2013-2018)
Universidade Federal de Sergipe

September 4th 2019

A Clarivate Analytics company

Produção de impacto

No ranking de impacto da ciência acadêmica, as 5 primeiras colocadas são universidades federais

O CNCI médio global é 1.0

	Ciências da Saúde	Ciências Biológicas	Ciências Exatas e da Natureza	Ciências Agrícolas	Engenharia	Todas as pesquisas
Universidade Federal do ABC (UFABC)	1.06	0.74	1.95	-	0.95	1.68
Universidade Federal de São João del-Rei (UFSJ)	0.65	0.61	2.53	1.29	0.95	1.54
Universidade Federal de Juiz de Fora (UFJF)	0.36	0.66	1.65	1.05	0.65	1.36
Universidade Federal de Sergipe (UFS)	2.68	0.74	0.70	0.71	0.73	1.28
Federal Federal de Pelotas (UFPel)	1.72	0.68	1.59	0.58	0.85	1.15
Universidade Federal de Santa Catarina (UFSC)	1.98	0.84	0.87	0.98	0.72	1.13
Universidade do Estado do Rio de Janeiro (UERJ)	0.91	0.72	1.37	0.63	1.09	1.06
Universidade Federal de São Paulo (Unifesp)	1.17	0.94	0.73	0.68	0.87	1.06
Universidade Federal de Minas Gerais (UFMG)	1.56	0.90	0.80	0.93	0.79	1.03
Universidade Estadual de Campinas (Unicamp)	0.86	0.94	1.23	0.87	0.74	1.03
Universidade de São Paulo (USP)	1.18	0.91	1.10	0.59	0.67	1.02
Universidade Federal do Rio Grande do Sul (UFRGS)	1.50	0.78	0.97	0.88	0.82	1.02
Universidade Federal do Rio Grande do Norte (UFRN)	0.81	0.81	1.43	0.87	0.85	1.02
Universidade Federal do Rio de Janeiro (UFRJ)	0.96	0.87	1.24	0.55	0.81	0.98
Universidade de Brasília (UnB)	1.50	0.86	0.64	0.59	0.87	0.90

Category Normalized Citation Impact - CNCI

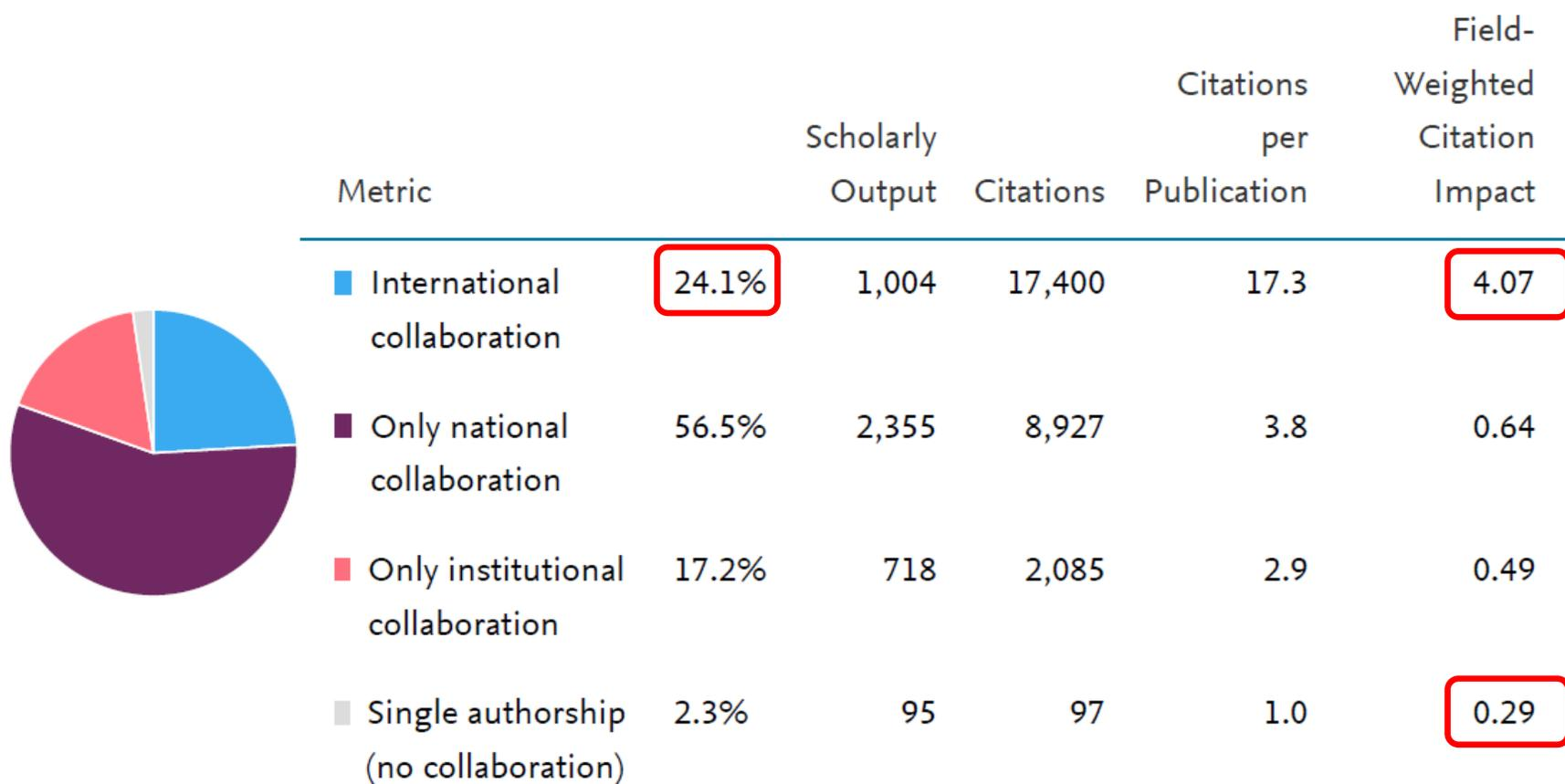
Fonte: Clarivate Analytics, 2019



Collaboration

Entity: Universidade Federal de Sergipe · Year range: 2014 to 2019 · Data source: Scopus, up to 06 Nov 2019 ·

Scholarly Output at Universidade Federal de Sergipe, by amount of international, national and institutional collaboration

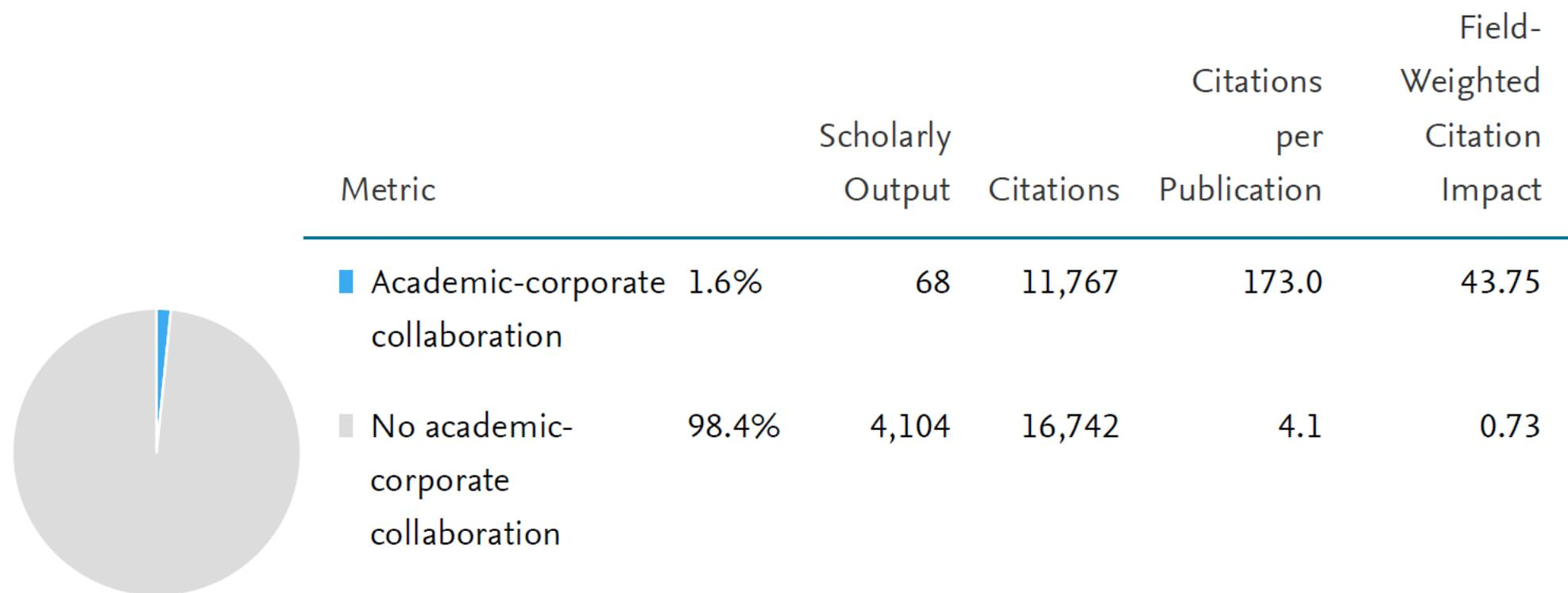




Academic-Corporate Collaboration

Entity: Universidade Federal de Sergipe · Year range: 2014 to 2019 · Data source: Scopus, up to 06 Nov 2019 ·

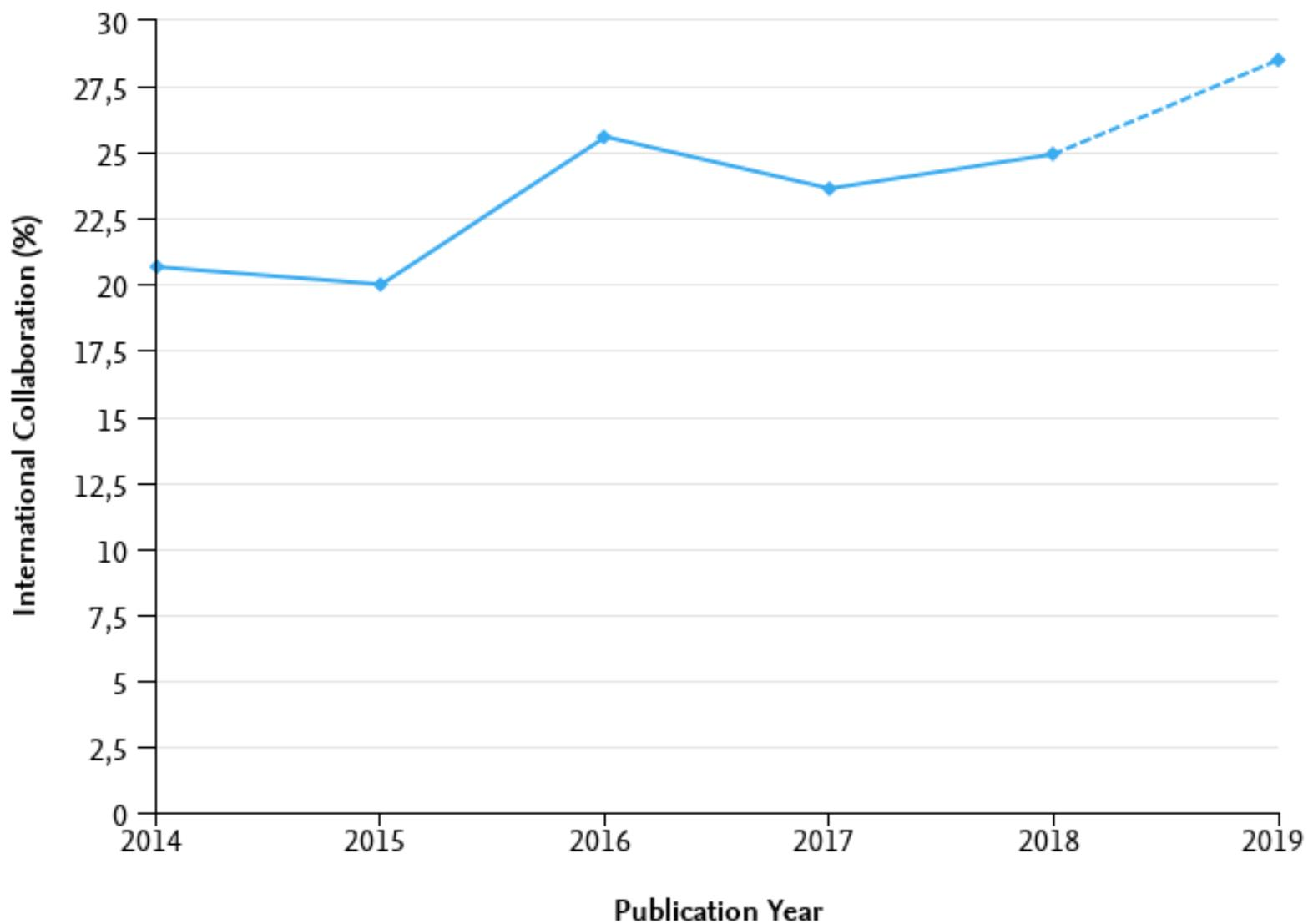
Scholarly Output at Universidade Federal de Sergipe with both academic and corporate author affiliations





Collaboration

Entity: Universidade Federal de Sergipe · Year range: 2014 to 2019 · Data source: Scopus, up to 06 Nov 2019 ·





Collaboration by Universidade Federal de Sergipe

Brazil | [More details on this Institution](#)

2016 to 2018



no subject area filter selected



ASJC

[Data sources](#)

Current collaboration

Potential collaboration

Institutions collaborating with Universidade Federal de Sergipe

Worldwide



All countries



All sectors



All authors



1,760 collaborating institutions



1,729 co-authored publications

Table

Map

[+ Add to Reporting](#)

[Export](#)

[Shortcuts](#)

[Find institution](#)

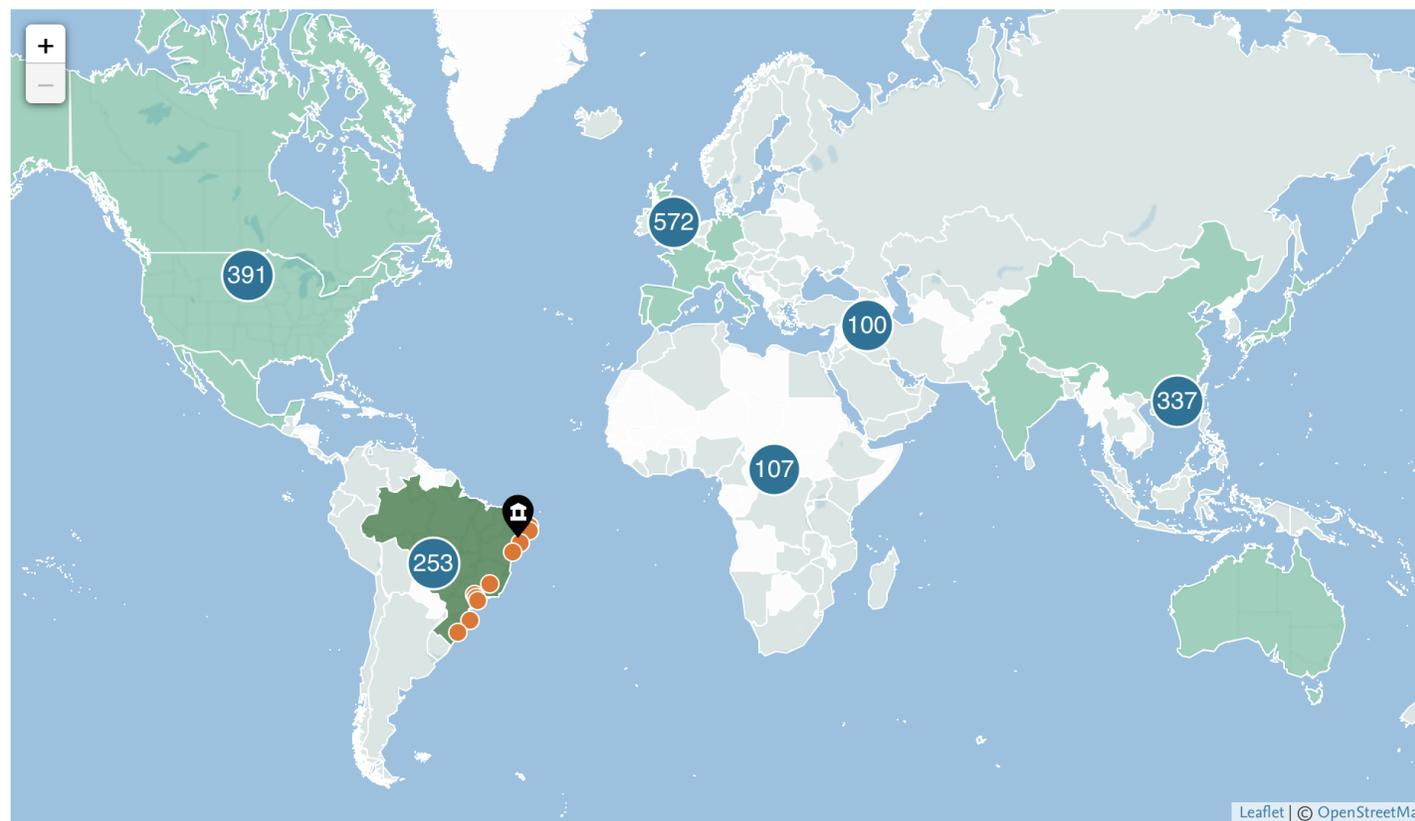


Co-authored publications per country/region:



collaborating Institutions

Top 10 institutions worldwide by co-authored publications





Co-authored publications per country/region:



collaborating Institutions

● Top 10 institutions worldwide by co-authored publications





AMÉRICA DO NORTE

34

321

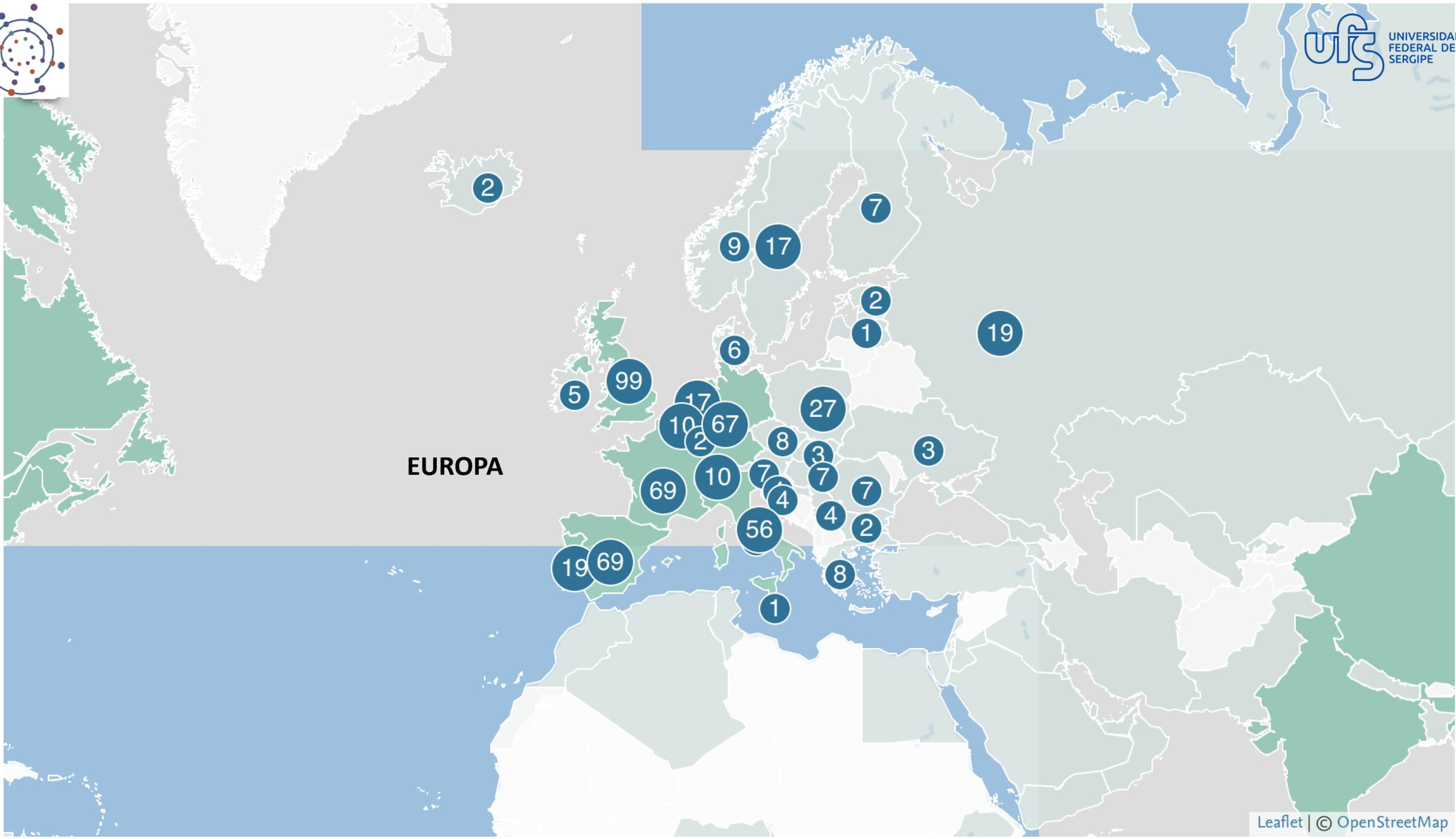
26

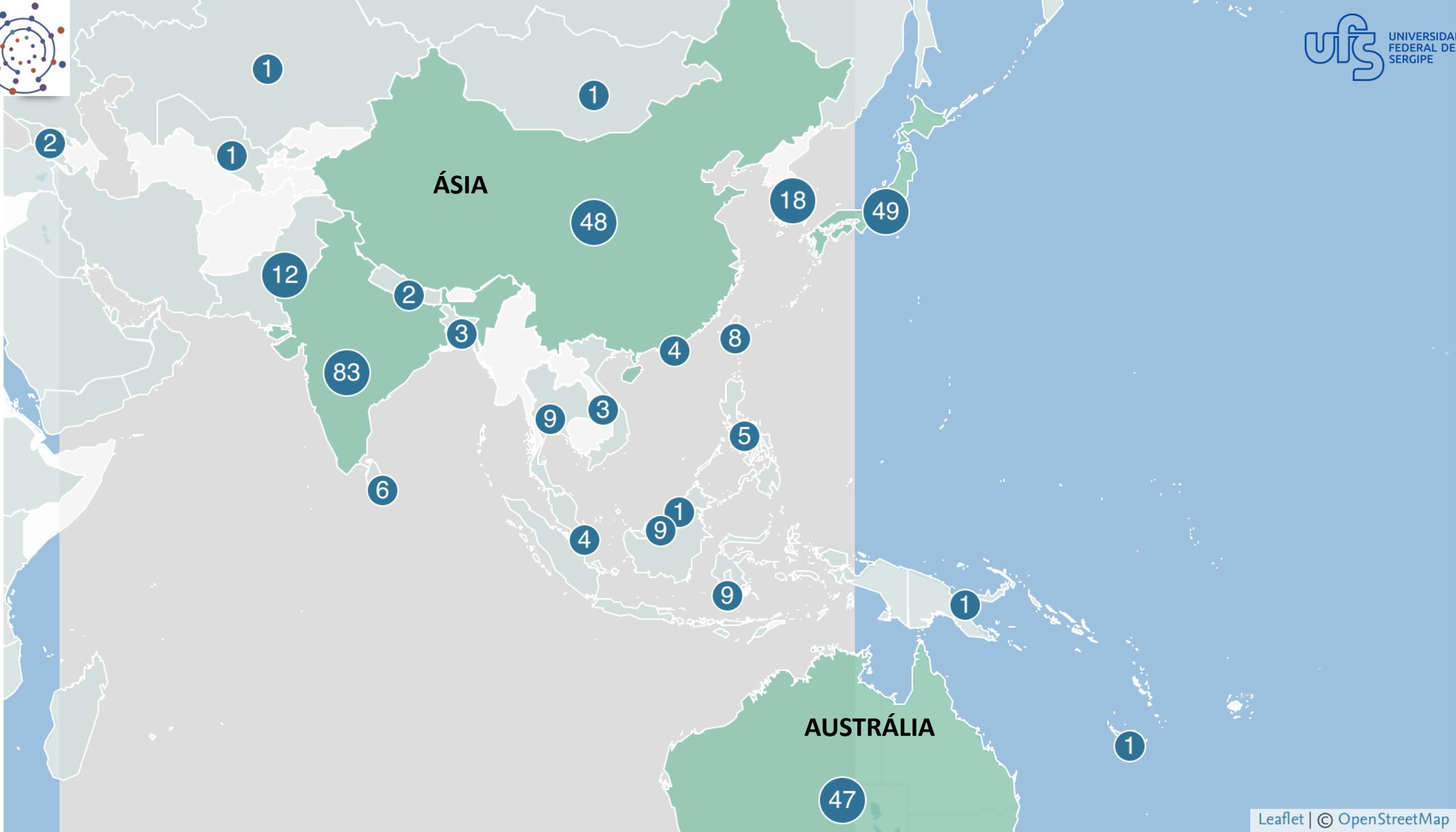
1

1

1

1







Top collaborating Institutions

Entity: Universidade Federal de Sergipe · Year range: 2014 to 2019 · Data source: Scopus, up to 06 Nov 2019 ·

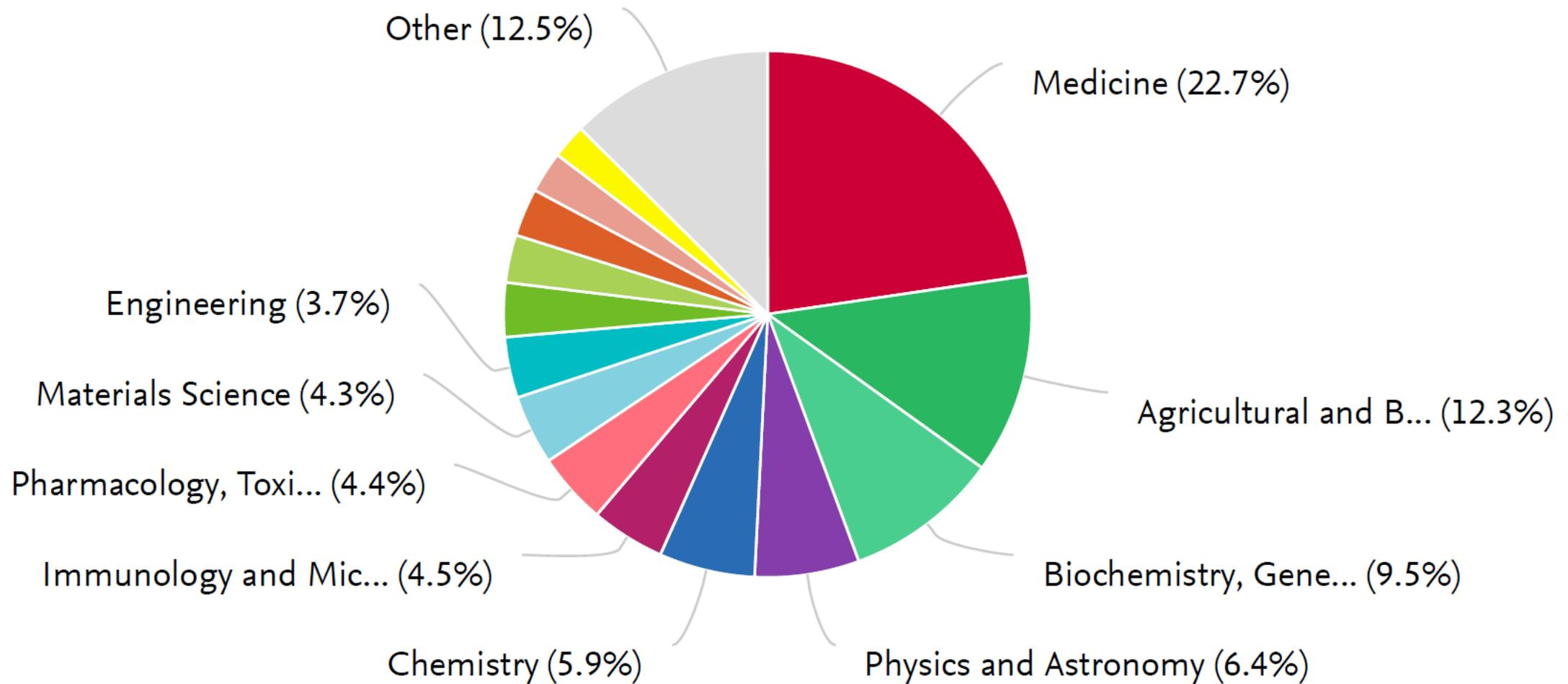
Institution	Citations received for		Co-authors	Field-Weighted Citation Impact
	Co-authored publications ↓	co-authored publications		
1 Universidade de Sao Paulo	470 ▲	14,081	876 ▲	7.43
2 Universidade Federal da Bahia	215 ▲	2,229	333 ▲	3.25
3 University Center Tiradentes, Aracaju	211 ▲	908	308 ▲	0.77
4 Universidade Federal da Paraiba	210 ▲	1,163	199 ▼	0.88
5 Universidade Estadual de Campinas	178 ▲	1,759	255 ▲	1.46
6 Universidade Federal de Pernambuco	177 ▲	953	259 ▲	0.95
7 Universidade Federal do Rio Grande do Sul	175 ▲	10,950	237 ▲	16.87
8 Universidade Estadual Paulista Julio de Mesquita Filho	170 ▲	726	238 ▲	0.84

Top collaborating Institutions



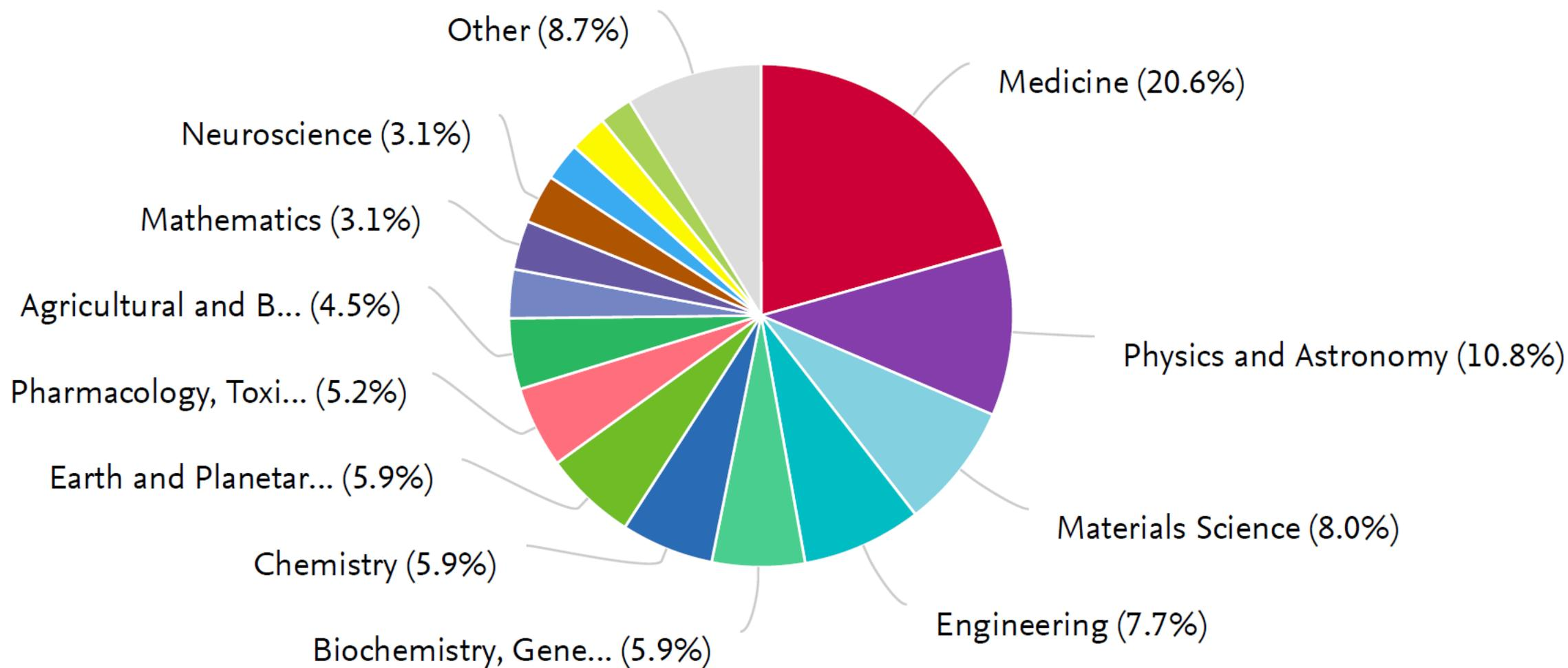
Institution	Citations received for		Co-authors	Field-Weighted Citation Impact
	Co-authored publications ↓	co-authored publications		
9 Universidade Federal de Minas Gerais	143 ▲	11,369	192 ▲	21.38
10 Universidade Federal do Rio de Janeiro	137 ▼	1,548	199 ▼	1.71
3 Universidade do Estado do Rio de Janeiro	48 ▲	350	61 ▼	1.42

Collaboration with Universidade de Sao Paulo



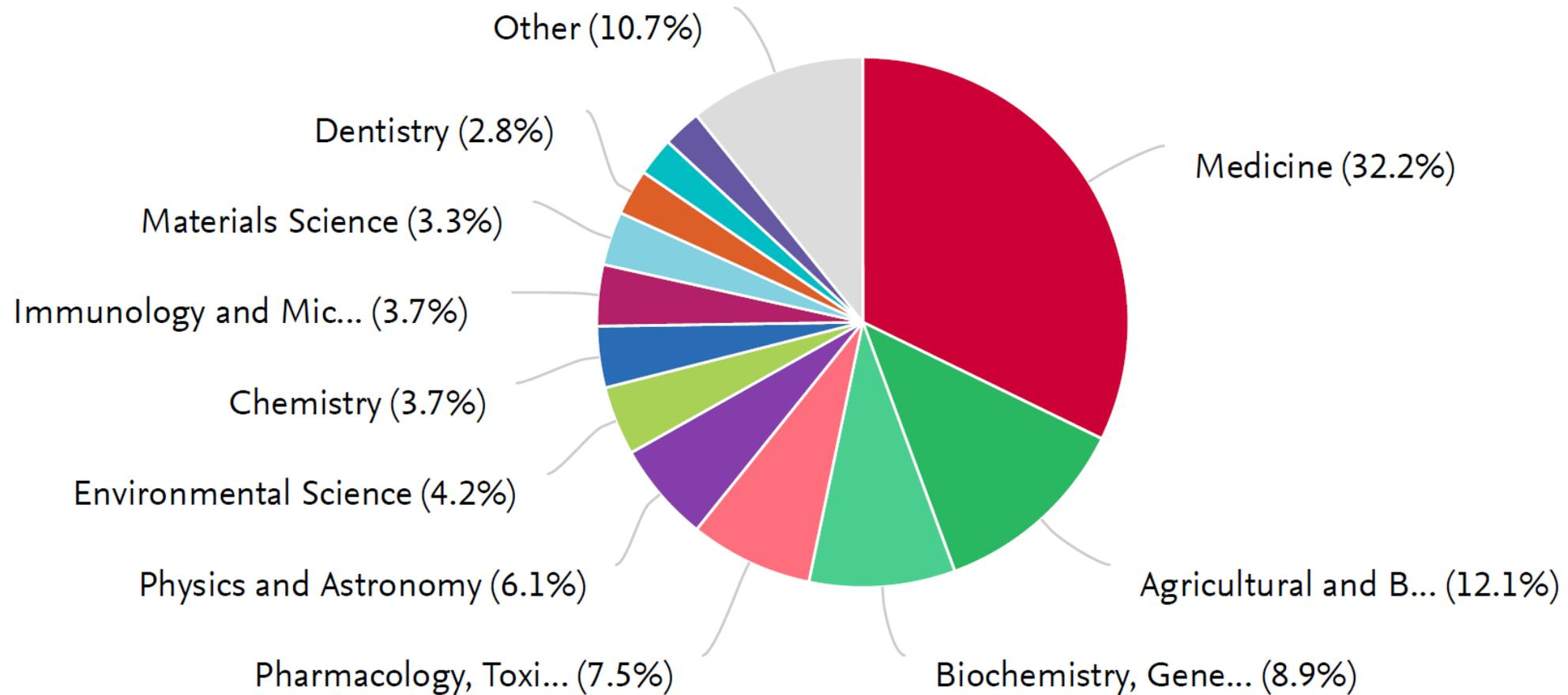


Collaboration with Universidade Federal do Rio Grande do Sul





Collaboration with Universidade Federal de Minas Gerais



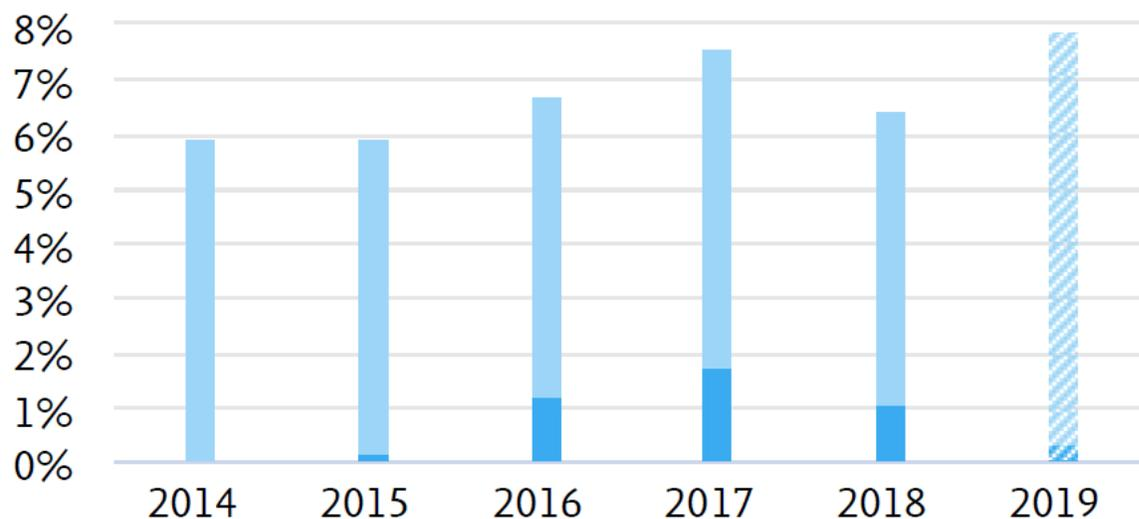


Outputs in Top 10% Citation Percentiles (field-weighted)

Entity: Universidade Federal de Sergipe · Year range: 2014 to 2019 · Data source: Scopus, up to 06 Nov 2019 ·

Share of publications at Universidade Federal de Sergipe that are among the most cited publications worldwide

field-weighted



283 (6.8%)

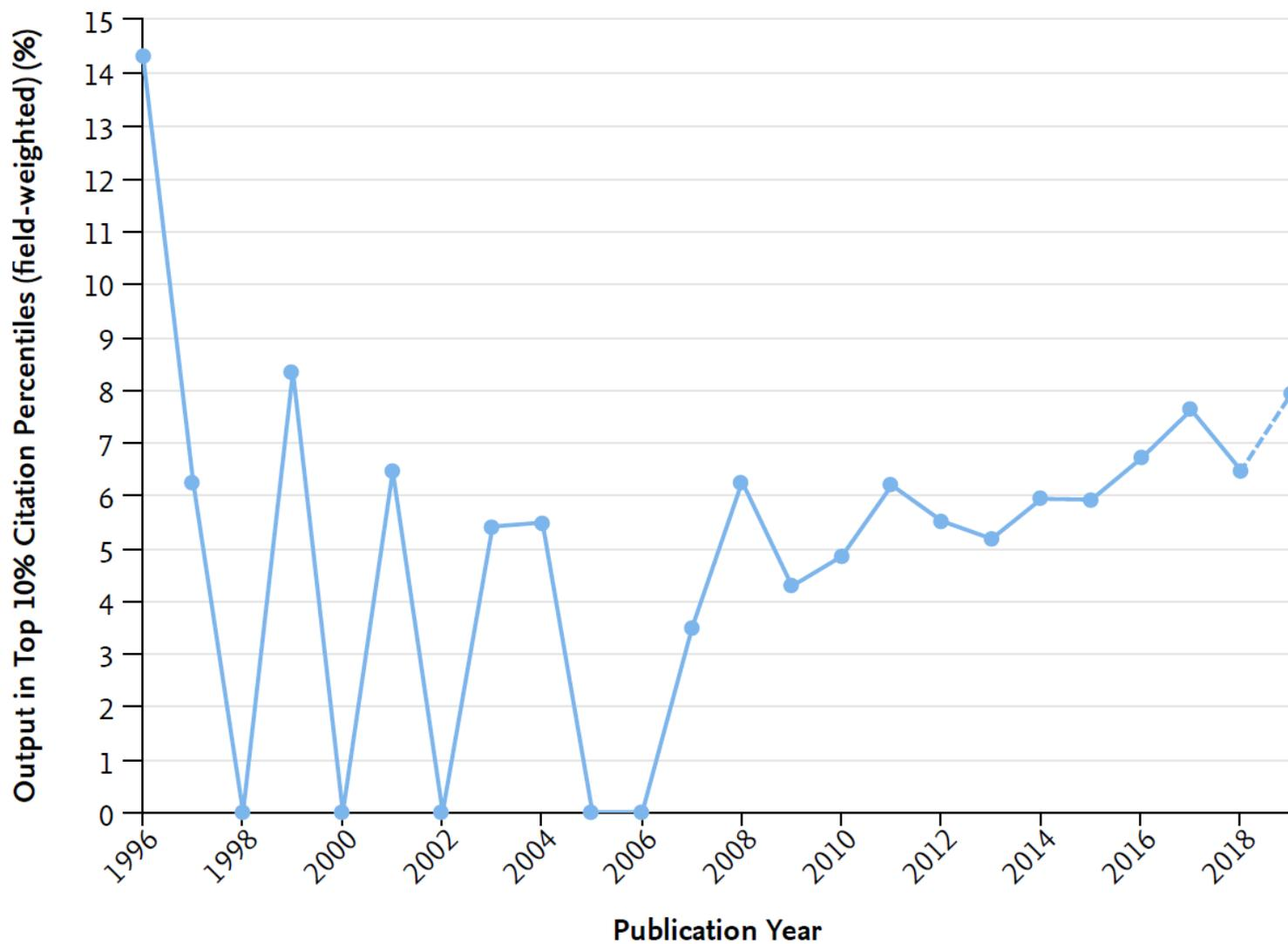
number of publications in the top 10% most cited publications worldwide

- % publications in top 10% most cited
 - % publications in top 1% most cited
- Incomplete year



Benchmarking the Publication Year and Output in Top 10% Citation Percentiles (field-weighted)

Year range: 1996 to 2019 · Data source: Scopus, up to 06 Nov 2019 ·

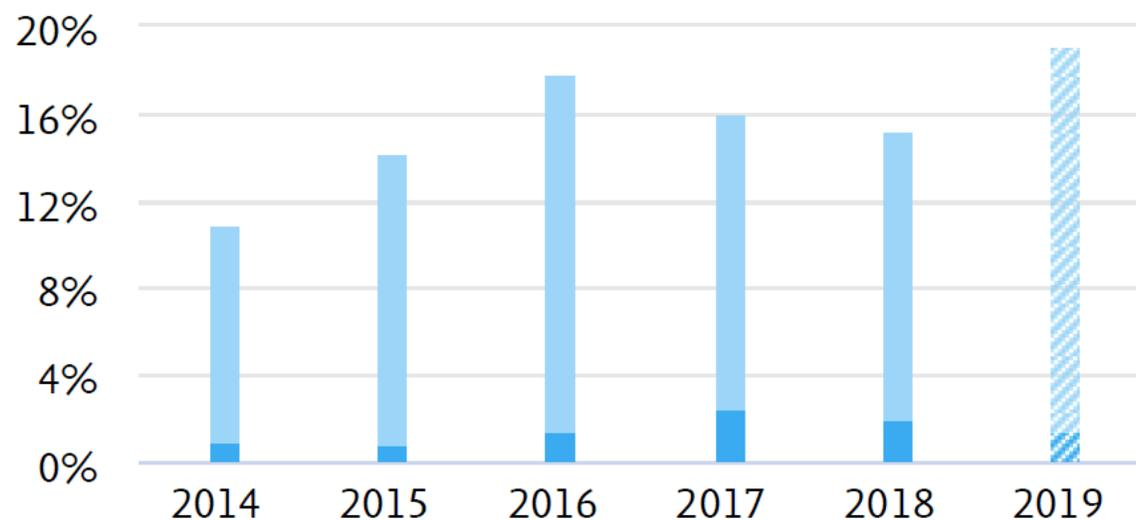




Publications in Top Journal Percentiles by CiteScore Percentile

Entity: Universidade Federal de Sergipe · Year range: 2014 to 2019 · Data source: Scopus, up to 06 Nov 2019 ·

Share of publications at Universidade Federal de Sergipe that are in the top journals by CiteScore Percentile



609 (15.7%)

number of publications in the top 10%
journals by CiteScore

■ % publications in top 10% journals

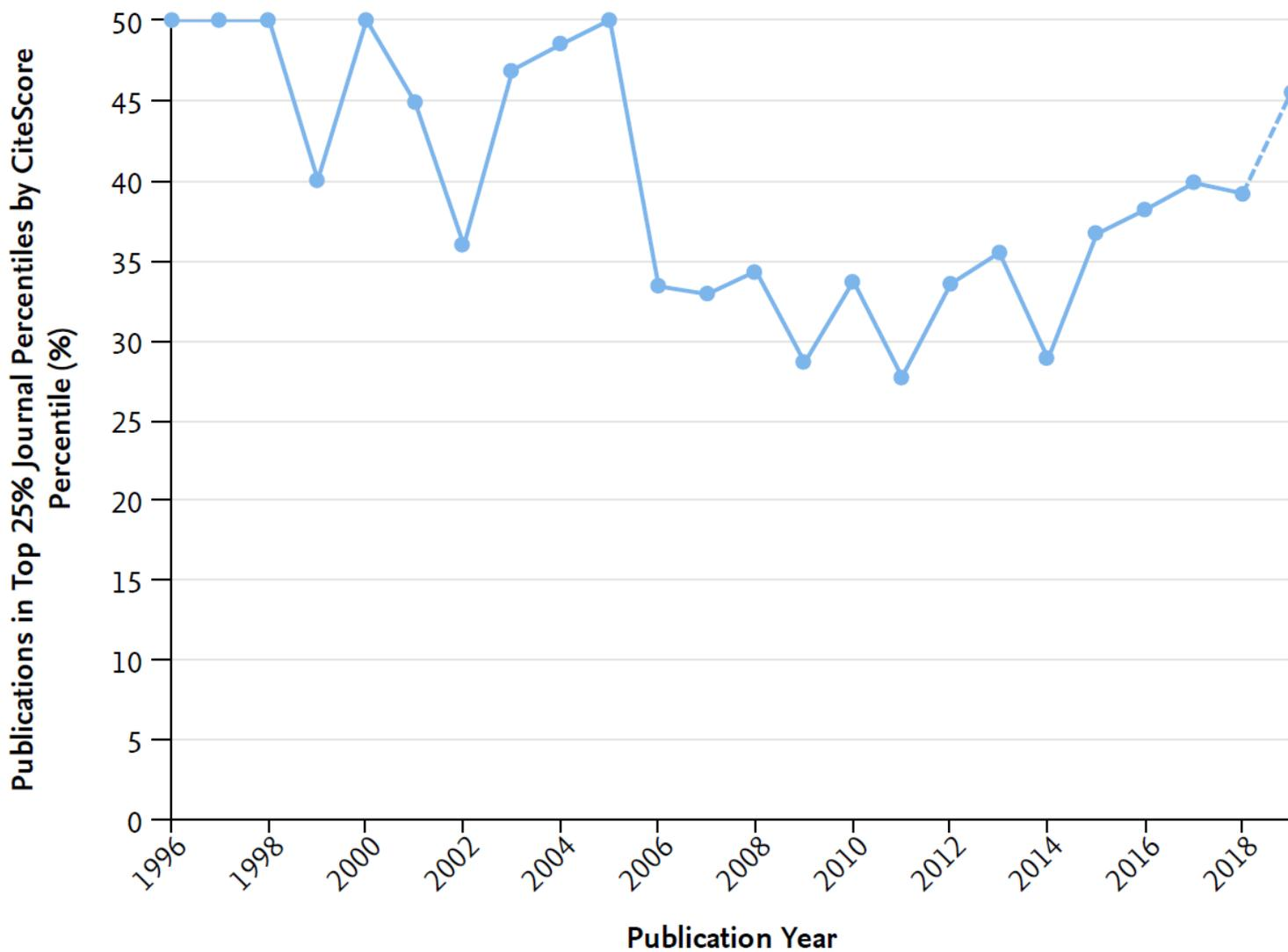
■ % publications in top 1% journals

Incomplete year



Benchmarking the Publication Year and Publications in Top 25% Journal Percentiles by CiteScore Percentile

Year range: 1996 to 2019 · Data source: Scopus, up to 06 Nov 2019 ·





2014 to 2018



no subject area filter selected



Performance indicators

Outputs in Top Citation Percentiles

+ Add to Reporting

Publications in top 10% most cited worldwide



> Analyze in more detail

Publications in Top Journal Percentiles

+ Add to Reporting

Publications in top 10% journals by CiteScore Percentile



> Analyze in more detail

International Collaboration

+ Add to Reporting

Publications co-authored with Institutions in other countries



> Analyze in more detail

Academic-Corporate Collaboration

+ Add to Reporting

Publications with both academic and corporate affiliations

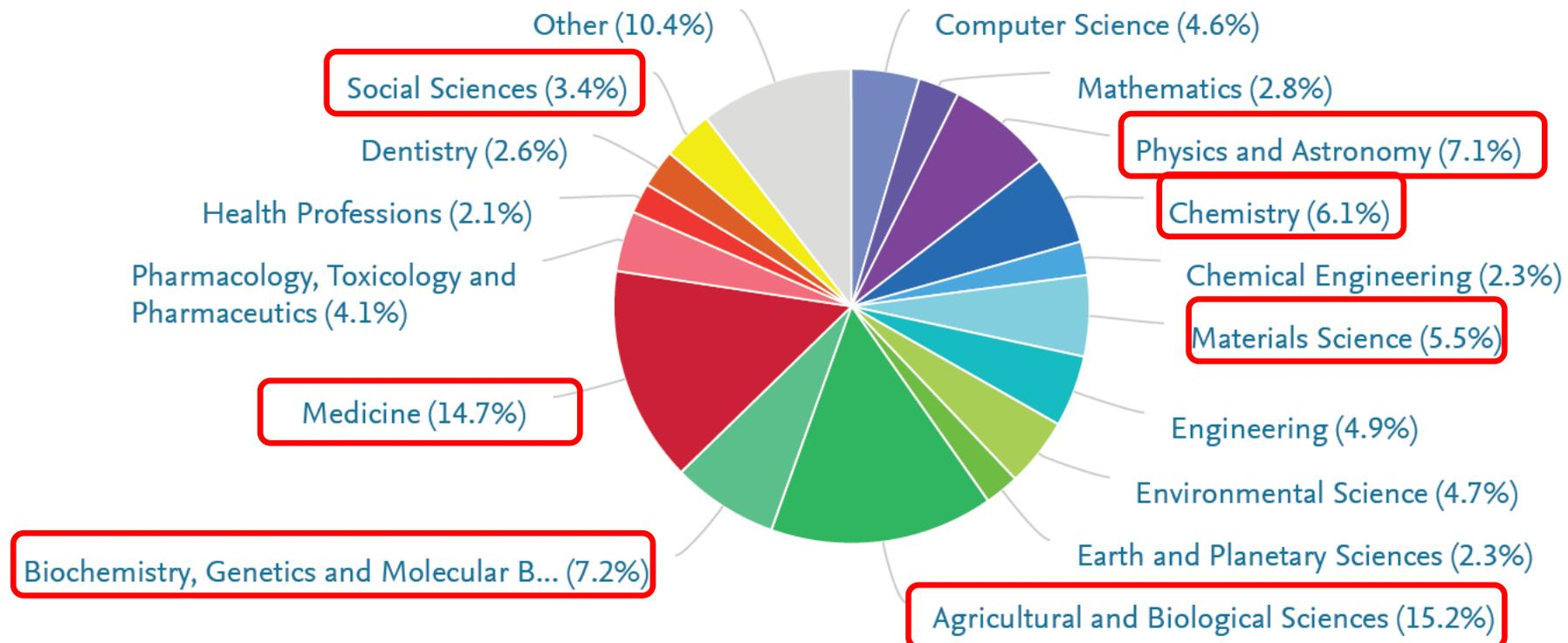


> Analyze in more detail



Publications by Subject Area

Table Visualization Pie Chart





Scholarly Output

3,502 ▲

[View list of publications](#)

Citation Count

28,201

Authors

3,660 ▲

Ciências Agrárias

Field-Weighted Citation Impact

1.57

Citations per Publication

8.1

h5-index

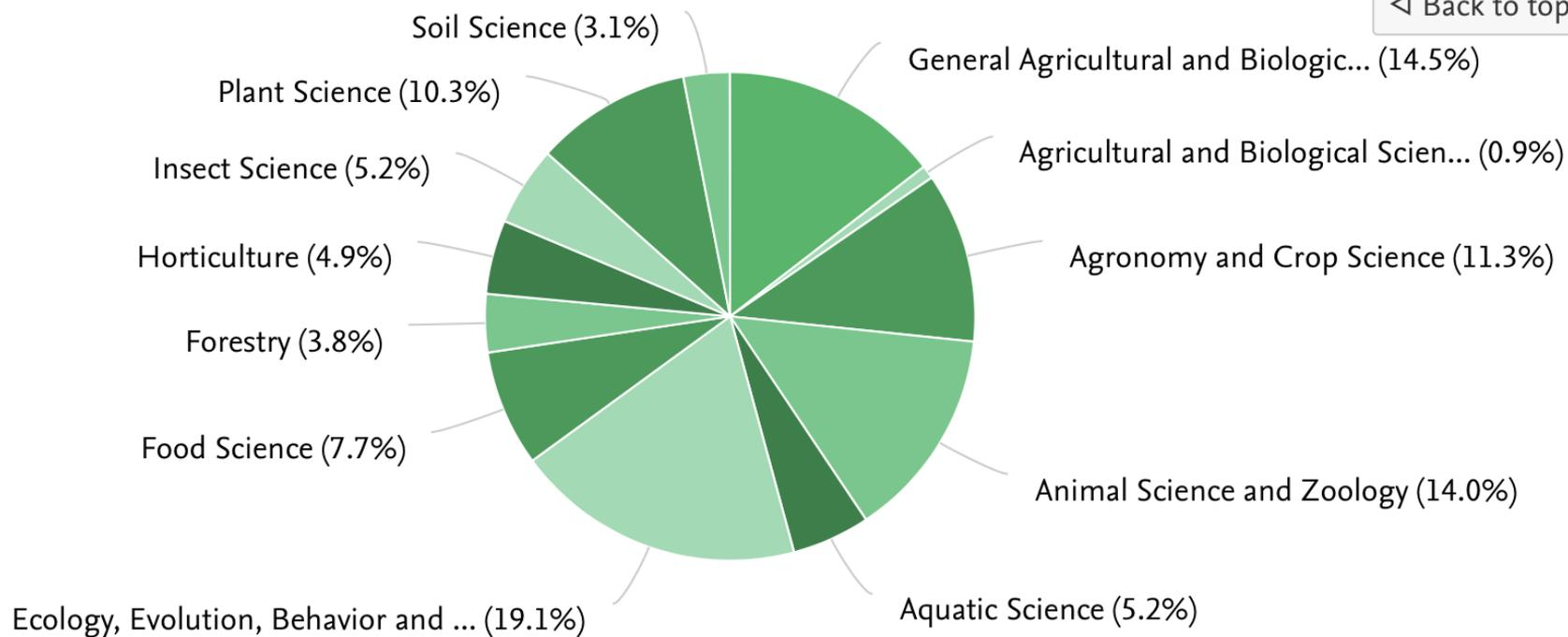
38

Pie Chart



[+ Add to Reporting](#)

[◀ Back to top level](#)



[> Analyze in more detail](#)



Overall research performance

[+ Add to Reporting](#)

Ciências da Saúde

Scholarly Output

3,502

[View list of publications](#)

Authors

3,660

Field-Weighted Citation Impact

1.57

Citation Count

28,201

Citations per Publication

8.1

h5-index

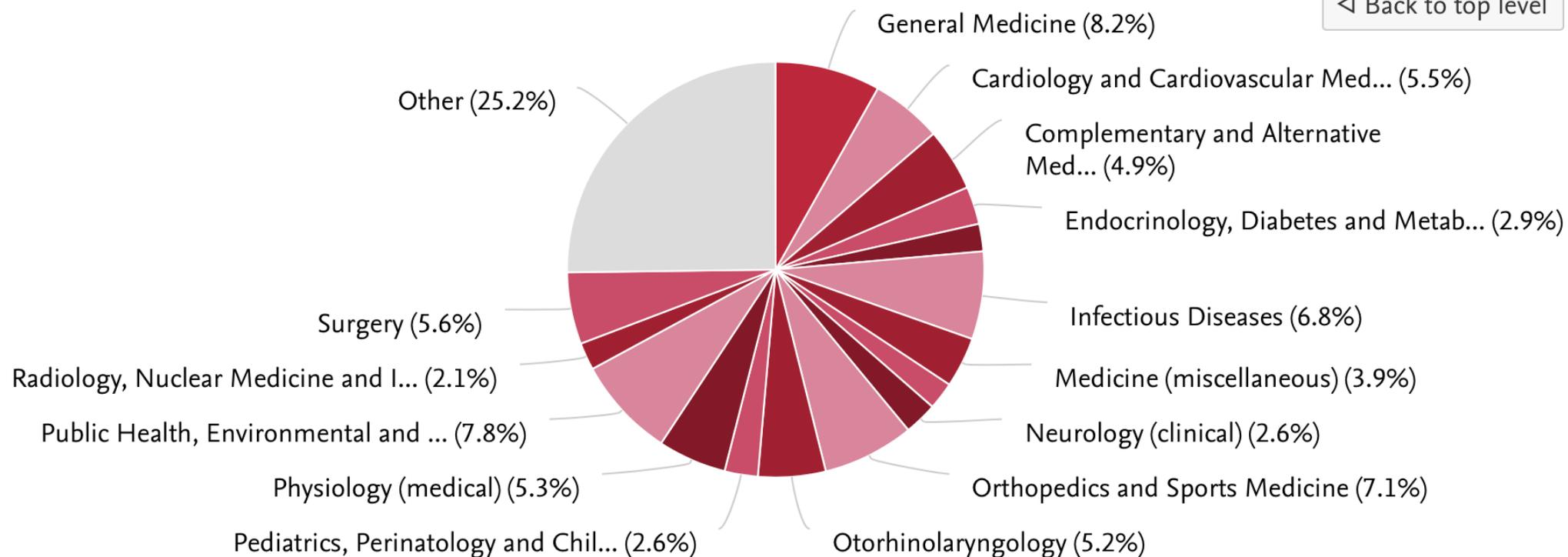
38

Pie Chart



[+ Add to Reporting](#)

[◀ Back to top level](#)





Scholarly Output

3,502

[View list of publications](#)

Citation Count

28,201

Authors

3,660

Ciências Biológicas

Field-Weighted Citation Impact

1.57

Citations per Publication

8.1

h5-index

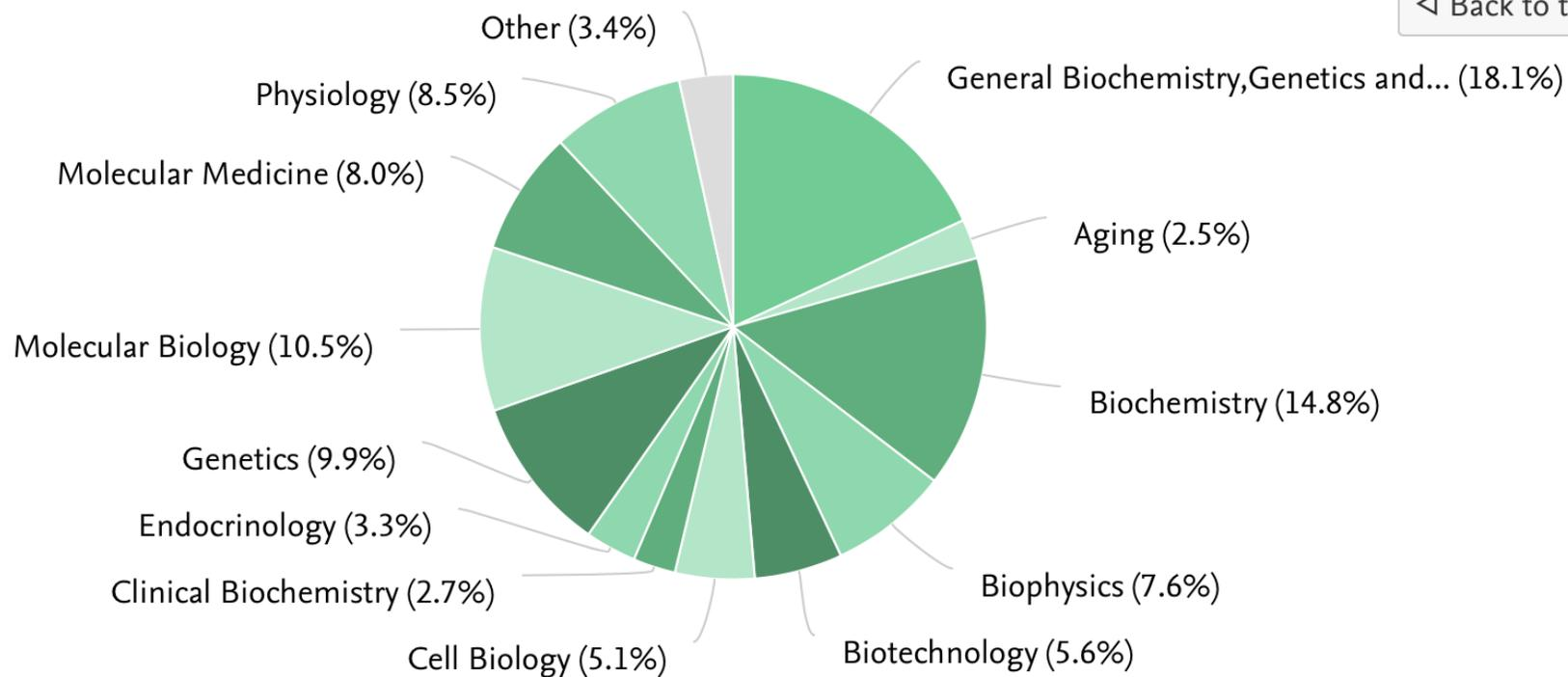
38

Pie Chart



[+ Add to Reporting](#)

[◀ Back to top level](#)



[> Analyze in more detail](#)



Overall research performance

Física e Astronomia

+ Add to Reporting

Scholarly Output

3,502 ▲

[View list of publications](#)

Authors

3,660 ▲

Field-Weighted Citation Impact

1.57

Citation Count

28,201

Citations per Publication

8.1

h5-index

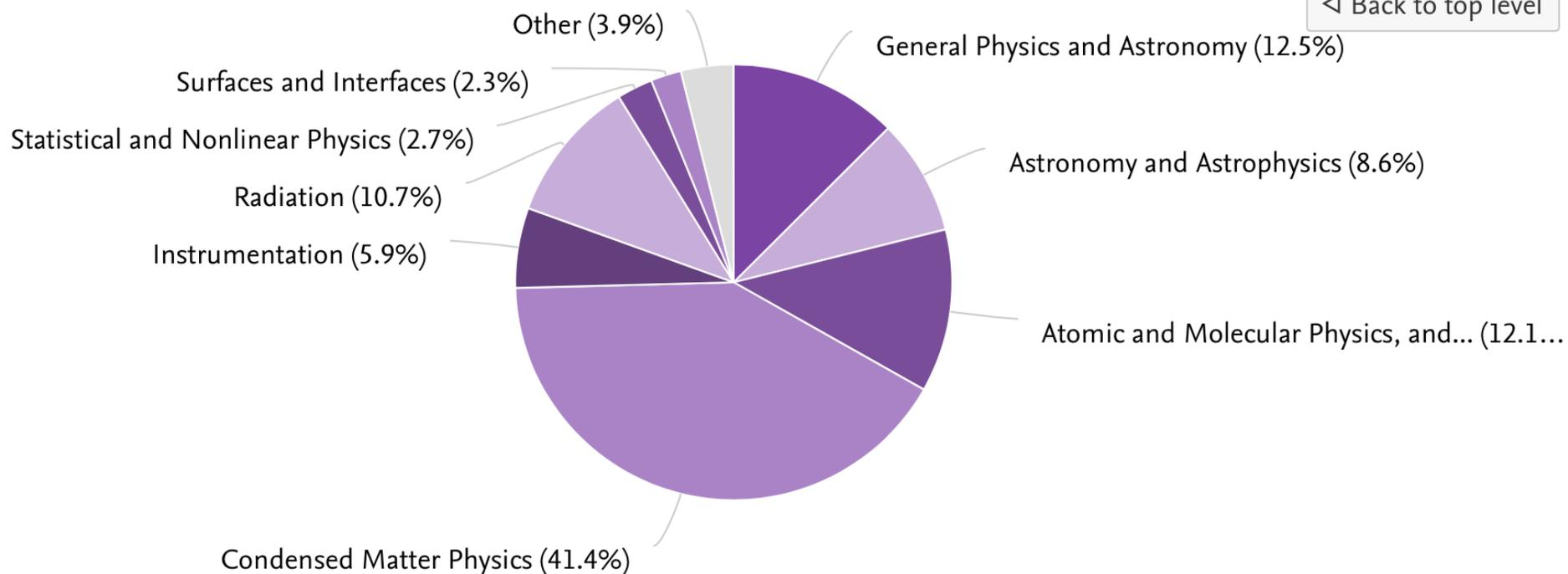
38

Pie Chart



+ Add to Reporting

[◀ Back to top level](#)





Overall research performance

Química

+ Add to Reporting

Scholarly Output

3,502

View list of publications

Authors

3,660

Field-Weighted Citation Impact

1.57

Citation Count

28,201

Citations per Publication

8.1

h5-index

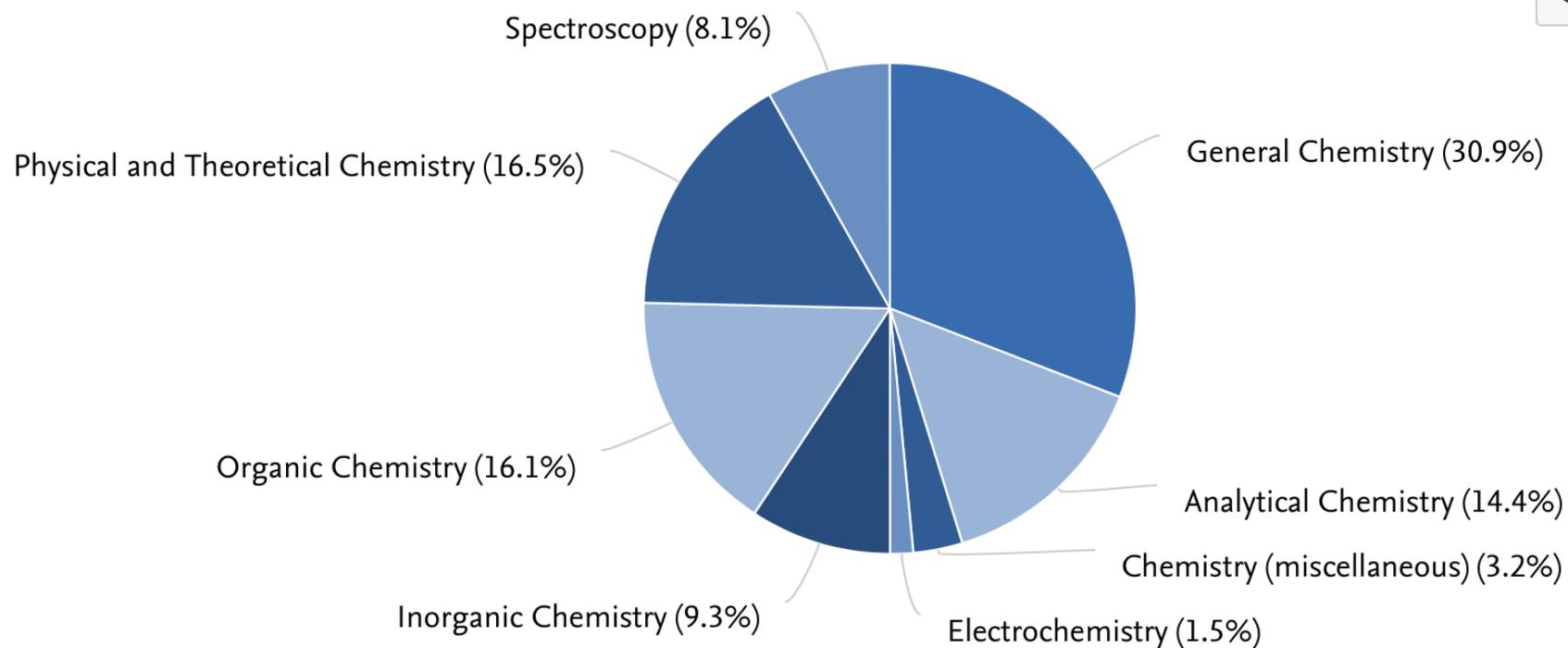
38

Pie Chart



+ Add to Reporting

Back to top level





Overall research performance

Ciências de Materiais

+ Add to Reporting

Scholarly Output

3,502

View list of publications

Authors

3,660

Field-Weighted Citation Impact

1.57

Citation Count

28,201

Citations per Publication

8.1

h5-index

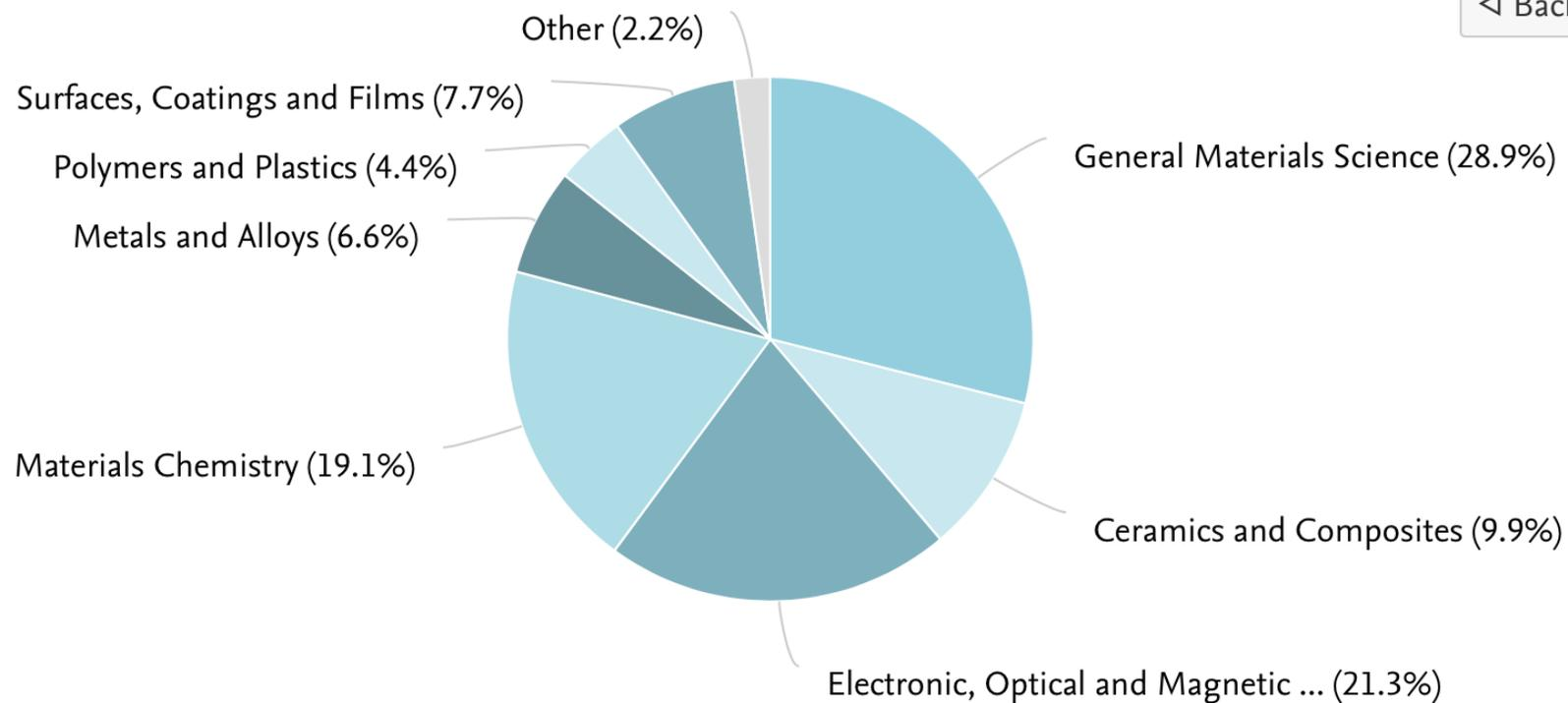
38

Pie Chart



+ Add to Reporting

Back to top level





Overall research performance

[+ Add to Reporting](#)

Scholarly Output

3,502

[View list of publications](#)

Authors

3,660

Field-Weighted Citation Impact

1.57

Citation Count

28,201

Citations per Publication

8.1

h5-index

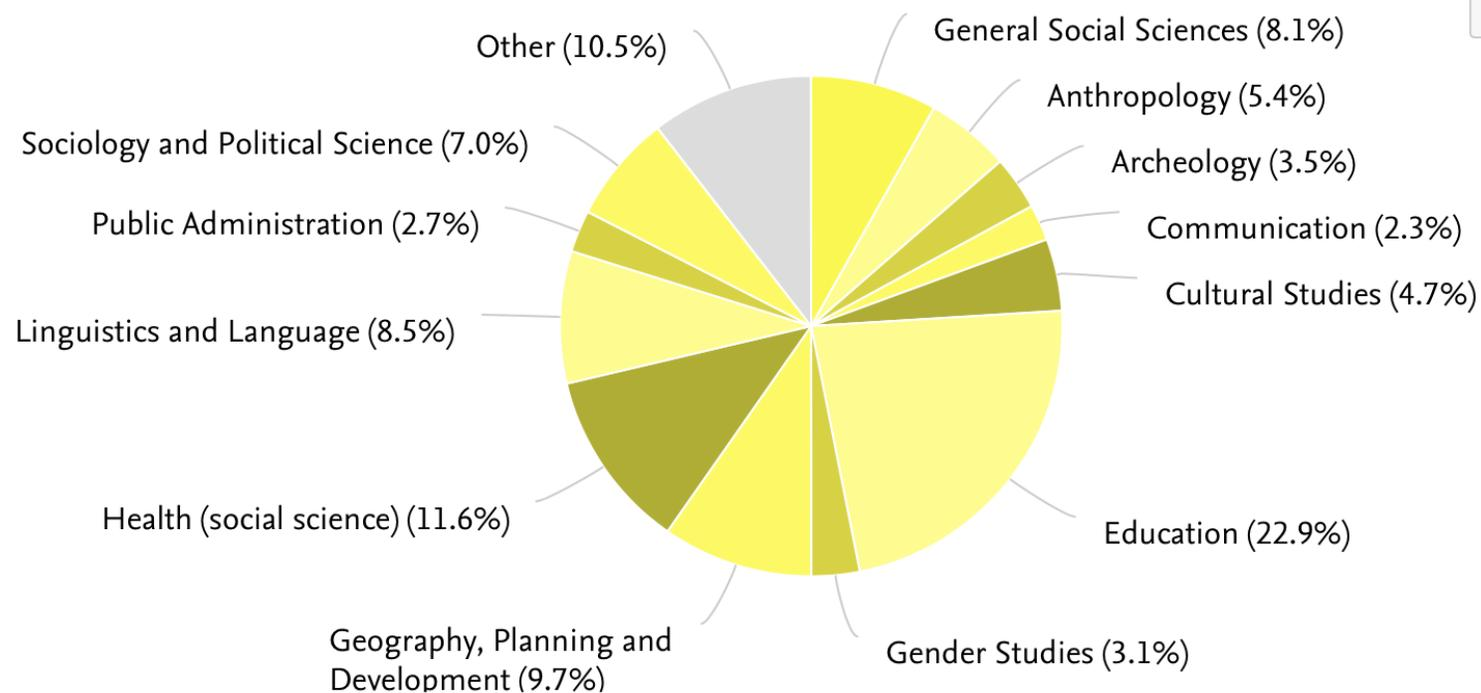
38

[Pie Chart](#)

Ciências Sociais, Ciências Humanas, Lingüística, Letras e Artes

[+ Add to Reporting](#)

[◀ Back to top level](#)



[> Analyze in more detail](#)



2º FÓRUM DE PÓS-GRADUAÇÃO
UNIVERSIDADE FEDERAL DE SERGIPE



COPGD | **ufs**
COORDENAÇÃO DE PÓS-GRADUAÇÃO

OBRIGADO!

copgdufs@gmail.com